Earlywood vessel features in *Quercus faginea*: relationship between ring width and wood density at two sites in Portugal

Vicelina B Sousa⁽¹⁾, José Luís Louzada⁽²⁾, Helena Pereira⁽¹⁾

Wood anatomy holds relevant information for tree development and timber quality (e.g., wood density), which is important for the sustainability of the species. Quercus faginea Lam. (Portuguese or Lusitanian oak) is an autochthonous Mediterranean oak species characterized by a shrinking natural distribution area and use abandonment. We studied the variation of several wood properties and their relationships with the aim of determining and possibly increasing the wood economic value of this species. The anatomical features of earlywood vessels (area, number, frequency and proportion) were investigated in twenty Q. faginea trees sampled at two locations within the natural distribution of the species in Portugal. Moreover, we analyzed the variation of vessel features from pith to bark, the radial growth and the wood density to search for patterns and relationships among the analyzed parameters. Mean earlywood vessel area increased with cambial age up to 60-70 years and then leveled off. An inverse pattern was found for the number of vessels per ring beyond that age. Similar radial patterns of all vessel features were found at both sites, and no significant differences in earlywood vessel area were found between sites. The within-tree development of earlywood vessels was age-related, though not influenced by growth. Earlywood vessel features explained the variation of wood density, *i.e.*, wood density of *Q. faginea* was strongly negatively correlated with both mean vessel area and proportion.

Keywords: Quercus faginea, Earlywood Vessels, Wood Density, Ring Width, Variation

Introduction

Vessel size and distribution throughout a growth ring deeply affect tree physiology and wood utilization. Vessels are the main cell types of the vascular transport system of plants and their importance is higher when the species are under threat of, for example, drought. In fact, the conductive area of vessels seems related to the conductive efficiency and tracks intra-seasonal information (Carlquist 2001, Fonti et al. 2009, 2010). Wood characteristics such as texture (*i.e.*, the wood appearance due to cell morphology and density) are affected by vessel characteristics, thereby the quality of wood products

is also vessel related (Zobel & Van Buijtenen 1989, Stanzl-Tschegg 2011).

The measurement of vessel features such as area and diameter used to be a very timeconsuming task. However, the current use of microscopy coupled with image analysis makes data acquisition and processing more efficient (Gasson 1985, Sass & Eckstein 1994, Fonti et al. 2002, Leal et al. 2007). Recently, the number of studies focusing on the variation of vessel features (*e.g.*, with age, growth and site) and their relation to other wood characteristics (*e.g.*, density) has increased, although data is still scanty and results are often species-specific. The main

 (1) Centro de Estudos Florestais, Instituto Superior de Agronomia, Universidade de Lisboa, Tapada da Ajuda, 1349-017 Lisboa (Portugal); (2) Departamento Florestal/CITAB, Universidade de Trás-os-Montes e Alto Douro, Quinta de Prados Apartado 202, 5000-911 Vila Real (Portugal)

(*a*) Vicelina B Sousa (vsousa@isa.ulisboa.pt)

Received: May 08, 2014 - Accepted: Dec 31, 2014

Citation: Sousa VB, Louzada JL, Pereira H, 2015. Earlywood vessel features in *Quercus faginea*: relationship between ring width and wood density at two sites in Portugal. iForest 8: 866-873 [online 2015-04-27] URL: http://www.sisef.it/iforest/contents/?id= ifor1346-008

Communicated by: Francesco Ripullone


tendencies in studies on vessel diameter variation have been recently discussed by Anfodillo et al. (2013), with special attention to the relationship between axial conduit widening and tree height.

Vessels are key contributors to wood density, that is inversely proportional to their size and number (Savidge 2003). In oaks, vessel proportion (*i.e.*, the percentage of xylem cross-section occupied by vessels) is one of the major anatomical factors affecting latewood density (Rao et al. 1997) and specific gravity (Zhang & Zhong 1992). For instance, in *Quercus suber* vessel size and number were found to contribute significantly to mean ring wood density (Leal et al. 2011).

Contrasting results have been reported so far regarding the variation of vessels with age and tree growth. In Quercus alba the percentage of earlywood vessel area was influenced by the radial position, but not by the ring width (Phelps & Workman 1994). Earlywood vessel area was larger in fastgrowing than in slow-growing Juglans nigra trees, but no correlation was found between the earlywood vessel area and ring width (Phelps & Workman 1994). Denne et al. (1999) reported that the total vessel proportion decreased significantly as the ring width increase in Nothofagus nervosa, a diffuse porous hardwood species. In Q. suber, the vessel size increased from pith outwards, explaining 32% of the total variation in wood ring density (Leal et al. 2007, Leal et al. 2011). In Q. rubra, vessel percentage was also found to be correlated with specific gravity, independently of soil types (Hamilton & Knauss 1986). As for ring porous species, it is generally accepted that latewood width is responsible for the variation in wood ring density, while earlywood width is relatively constant (Chauhan et al. 2006).

Quercus faginea Lam. is a ring porous oak natural occurring mainly in Portugal and Spain. It was more abundant in the XV-XVI centuries when it was used as a valued timber species, while nowadays it is mostly considered for conservation purposes (Capelo & Catry 2007, Carvalho 1997). Recent studies have shown that vessels represent about 15-17 % of the xylem tissue in Q. faginea, with higher values near the bark, and earlywood vessel diameters also increased radially from pith to bark (Sousa et al. 2014). In this species wood density components (ringwood, earlywood and latewood density) decreased radially and were influenced by tree growth factors (Knapic et al. 2011).

In this work, the distribution pattern of earlywood vessels within the ring and its relationship with the cambial age have been investigated, as well as the relation between vessel parameters and wood density components. To address the above goals, earlyFig. 1 - Macroscopic view of transverse sections of *Quercus faginea* wood. The inner (A) and outer (B) growth ring structure are showed. Vessels are fullfilled with white wax and labele. Bar scale = 2 mm.



wood vessel features (area, number, frequency and proportion) were analyzed in relation to ring width and wood density in *Q. faginea* trees grown in two sites located in the natural range of the species in Portugal. Sampling included 10 trees with 40 years of age on average and 10 trees with a mean age of 125 years.

Material and methods

Twenty Q. faginea trees were selected in naturally-regenerated, unmanaged forests in Portugal, near Macedo de Cavaleiros (site 1 - 41° 30' N, 7° 01' W) and Vimeiro (site 2 -39° 29' N, 9° 01' W). The climate is Mediterranean tempered by oceanic influence. The mean annual temperature is 12 and 15 °C, and the mean annual rainfall 700 and 890 mm at site 1 and 2, respectively. The mean summer precipitation (from June to August) is 61 and 70 mm at site 1 and 2, respectively. Meteorological data available for the most recent 30 years were collected at the meteo stations of Braganca (for site 1) and Vimeiro (for site 2). The soils are classified as orthic dystric and eutric leptosols at site 1 and chromic cambisols at site 2 (Agroconsultores e Coba 1991, IHERA 2001).

Ten dominant or co-dominant trees with no visible signs of decay were harvested at each site. Sampled trees were on average 40 and 125 years-old at the time of sampling in site 1 and 2, respectively. Mean diameter at 1.30 m above the ground was 21 and 37 cm, and mean tree height was 11 and 15 m at site 1 and 2, respectively. For each sampled tree, a wood disc was excised at 1.3 m above the ground level. The wood was analyzed within a radial strip from pith to bark taken in the same compass direction.

Wood density was determined by X-ray microdensitometry and the first results were reported in Knapic et al. (2011). The data on mean ring density, earlywood density, latewood density, heterogeneity index, latewood percentage and ring width were comprehensively analyzed and related with vessel features. The transverse surface of the wood strips used for X-ray measurements was smoothed by fine sanding until pores (vessels) were clearly visible under low magnification. White wax was applied on the surface to fill the vessels, thus allowing a better distinction from the surrounding tissues. A light microscope (Leica DMLA) with 8× optical magnification (1 pixel = 0.00704 mm) was coupled with a digital camera (Leica CCD) to capture sequential images along the radial direction from the pith outwards, by using an image analysis software (Leica Q Win Plus). Images were then converted to grey pixels following the methodology proposed by Leal et al. (2007). Count of earlywood vessels and measurement of their area were performed. After a preliminary analysis of size distribution of all vessels, the minimum area for vessel to be included in further analyses was set to 0.001 mm², thus discarding smaller vessels. Earlywood was differentiated essentially by the line(s) of large vessels, in contrast to the small vessels region characterizing the latewood.

Mean vessel area (or lumen area of earlywood vessels), vessel proportion (percentage of cross sectional area occupied by the earlywood vessels per growth ring), vessel number (total of earlywood vessels counted by ring) and vessel frequency (number of earlywood vessels per mm²) were determined for each annual ring, totaling about 1650 rings. Measurements were carried out within a frame window of approximately 2.3 mm of tangential width, while the radial dimension varied with each earlywood width, from the inner to the outermost ring. For the determination of vessel frequency and proportion, the total window measurement frame area excluding rays was used.

Terminology follows the IAWA list of microscopic features for hardwood identification (IAWA Committee 1989).

Statistical analysis were performed ($\alpha = 0.05$) using the software package SPSS[®] ver. 19 (IBM, NY, USA) to analyze the cambial age (*i.e.*, ring number), tree and site effects on earlywood vessel features (mean area, number, density and proportion). Pearson's correlations among ring width and ring density components were determined, and regression curves estimated.

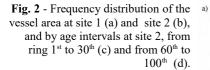
Results

Variation of earlywood vessel features

The ring porous nature of the *Q. faginea* wood was clear both in very narrow growth rings (*e.g.*, at the outermost rings of the older trees) and within the inner growth rings (Fig. 1a, Fig. 1b). For a detailed description of the wood anatomy of the species, see Sousa et al. (2014).

The frequency distribution of vessel area was skewed to the left at both sampling sites, even though more pronounced at site 1 (Fig. 2a, Fig. 2b). Analyzing the above distribution by age intervals, we observed that small vessels with area $\leq 0.020 \text{ mm}^2$ are more frequent in the initial years, while above 60 years the distribution is no longer skewed (Fig. 2c, Fig. 2d).

Tab. 1 summarize the observed vessel features at each sampling site. Overall, mean



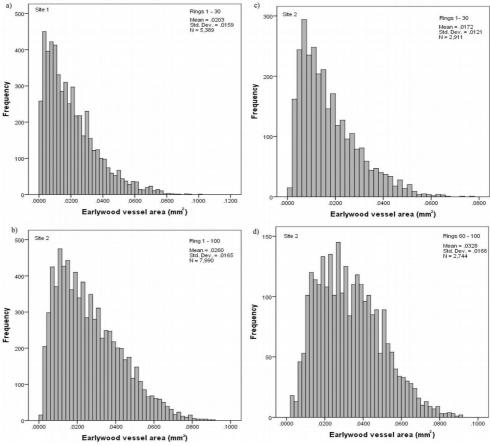


Fig. 3 - Radial variation of (a) mean earlywood vessel area and (b) number of vessels per growth ring in *Quercus faginea* wood at both sites. Each point represents the mean of 10 trees at each site.

vessel area, vessel frequency and vessel proportion were relatively higher at site 2 as compared with site 1, while vessel number was lower.

Radial variation of earlywood vessel area showed a large increase in the initial years up to the $60/70^{\text{th}}$ rings, with a slight decrease onwards (Fig. 3a). At site 2 the maximum earlywood vessel area reached 0.038 mm², decreasing to 0.032 mm² (ca. 200 µm tangential diameter) near the bark. The increment of vessel area over the same cambial age period was higher at site 1. Regression analysis indicated that a second degree polynomial model best predicted the mean vessel area as a function of cambial age (R²=0.96, p < 0.001 and R²=0.92, p < 0.001 at site 1 and 2, respectively - Fig. 3a).

Tab. 1 - Mean value, coefficient of variation (in brackets) and range (lower row) of earlywood vessel area (MVA, mm²), vessel number (NV), vessel frequency (VF, n mm⁻²) and vessel proportion (VP, %) by tree at site 1 (mean of 30 rings by tree) and site 2 (mean of 100 rings by tree).

Site	MVA	NV	VF	VP
1	0.020 (78)			
	0.013-0.034	7.0-19.0	2.0-4.6	1.1-8.0
2	0.026 (78)			
_	0.018-0.030	6.2-10.1	2.1-8.0	5.3-15.9

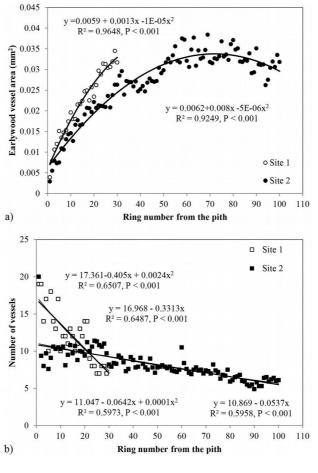
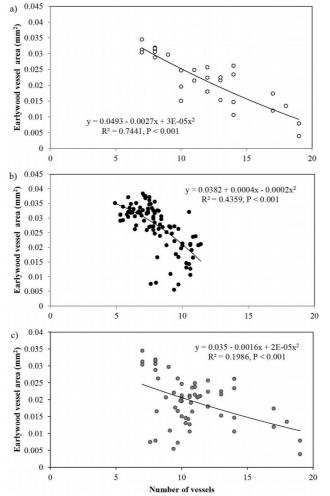


Fig. 4 - Relationship between the number of earlywood vessels and the mean earlywood vessel area in *Quercus faginea* wood at: (a) site 1, within the first 30 rings; (b) site 2, within the first 100 rings; and (c) both sites, within the first 30 rings. Each point represents the mean value of 10 trees at each site.



The average vessel number decreased at both sites from pith to bark, though the decrease was more pronounced at site 1 (Fig. 3b). For predicting vessel number based on cambial age, both second degree polynomial and linear regression proved to fit well (R²= 0.72, p <0.001 and R²= 0.60, p <0.001 at site 1 and 2, respectively). The relationship between the number of vessels and the mean vessel area per ring fitted both linear and second degree polynomial curves well (R²=0.74, p <0.001) at site 1 (Fig. 4a), while a poorer fitting (though still significant at p<0.001) was observed analyzing both sites and site 2 separately (Fig. 4b, Fig. 4c). Indeed, medium to strong negative correlations were found between the number of vessels and mean vessel area (Pearson's r = -0.162at both sites; r = -0.461 at site 1; r = -0.216at site 2 - Tab. 2, Tab. 3, Tab. 4). Although some year-to-year fluctuations occurred, no specific trends of variation of vessel frequency with age was observed (Fig. 5).

Vessel proportion showed an increase with age from the pith up to the 70^{th} ring, with a maximum of 18.4% and then a slight decrease towards the bark (Fig. 6). This radial pattern was similar to that observed for the mean vessel area (Fig. 3a).

The proportion of vessels was related to ring width, *i.e.*, the highest proportion was found in the narrowest rings and *vice versa*. Strong correlations were found between ring width and the number of vessels per ring (0.462 < r < 0.541), vessel frequency (-0.331 < r < -0.411) and vessel proportion (-0.425 <

Tab. 2 - Correlation coefficients between vessel variables, wood density and ring width within the first 30 rings at site 1. (NV): number of vessels; (MVA): mean vessel area; (VD): vessel density per ring width; (VP): vessel proportion per ring width; (MD): mean wood density; (EWD): earlywood density; (LWD): latewood density; (LWP): latewood proportion; (RW): ring width. (**): p<0.01 (2-tailed). Mean values by tree and ring (n=300, 30 rings × 10 trees).

Variable	NV	MVA	VD	VP	MD	EWD	LWD	LWP	RW
NV	1	-0.461**	0.357**	-0.233**	0.157**	0.071	0.16**	0.119	0.486**
MVA	-	1	-0.21**	0.627^{**}	-0.419**	-0.395**	-0.36**	-0.229**	-0.225**
VD	-	-	1	0.315**	-0.064	0.053	-0.03	-0.322**	-0.411**
VP	-	-	-	1	-0.455**	-0.399**	-0.39**	-0.304**	-0.477**
MD	-	-	-	-	1	0.858^{**}	0.975**	0.251**	0.194**
EWD	-	-	-	-	-	1	0.791**	-0.1	0.04
LWD	-	-	-	-	-	-	1	0.178^{**}	0.166**
LWP	-	-	-	-	-	-	-	1	0.377^{**}
RW	-	-	-	-	-	-	-	-	1

Tab. 3 - Correlation coefficients between vessel variables, wood density and ring width within the first 100 rings common to all trees at site 2. Mean values by tree and ring (n=898, 100 rings \times 10 trees excluding rings without vessels). (**): p<0.01 (2-tailed). Labels as in Tab. 2.

Variable	NV	MVA	VD	VP	MD	EWD	LWD	LWP	RW
NV	1	-0.216**	0.154**	-0.023	0.204**	0.123**	0.244**	0.071	0.462**
MVA	-	1	-0.086**	0.489^{**}	-0.322**	-0.337**	-0.287**	0.004	-0.174**
VD	-	-	1	0.579^{**}	-0.211**	-0.135**	-0.229**	-0.172**	-0.391**
VP	-	-	-	1	-0.374**	-0.254**	-0.383**	-0.265**	-0.557**
MD	-	-	-	-	1	0.909^{**}	0.975^{**}	0.217^{**}	0.385^{**}
EWD	-	-	-	-	-	1	0.841**	-0.022	0.19^{**}
LWD	-	-	-	-	-	-	1	0.179^{**}	0.424**
LWP	-	-	-	-	-	-	-	1	0.352**
RW	-	-	-	-	-	-	-	-	1

Tab. 4 - Correlation coefficients between vessel variables, wood density and ring width within the common years period (the first 30 rings) at both sites. Mean values by tree and ring (n=589, 30 rings \times 20 trees excluding rings without vessels). (**): p<0.01 (2-tailed). Labels as in Tab. 2.

Variable	NV	MVA	VD	VP	MD	EWD	LWD	LWP	RW
NV	1	-0.162**	0.075	-0.07	-0.166**	-0.228**	-0.147**	0.164**	0.541**
MVA	-	1	-0.16**	0.519**	-0.449**	-0.449**	-0.401**	-0.013	-0.003
VD	-	-	1	0.462**	-0.063	0.008	-0.084	-0.15**	-0.331**
VP	-	-	-	1	-0.367**	-0.277**	-0.352**	-0.228**	-0.425**
MD	-	-	-	-	1	0.895**	0.978^{**}	0.044	-0.074
EWD	-	-	-	-	-	1	0.842**	-0.242**	-0.221**
LWD	-	-	-	-	-	-	1	0.003	-0.061
LWP	-	-	-	-	-	-	-	1	0.377**
RW	-	-	-	-	-	-	-	-	1

r < -0.557 - Tab. 2, Tab. 3, Tab. 4).

The best-fitted models for the prediction of earlywood vessel features based on ring width are presented in Fig. 7. Regardless of site, wider rings showed the higher number of vessels and the lower mean vessel area, vessel frequency and proportion.

Influence of earlywood vessel features on wood density

Considering the common period of 30 rings in the trees of the two sites, the mean wood density and the earlywood density were inversely correlated with the mean vessel area (r = -0.449, p < 0.01), as well as the

Fig. 5 - Radial profile of earlywood vessel frequency per growth ring in *Quercus faginea* wood. Each point represents the mean of 10 trees at each site.

mean wood density with the vessel proportion per ring (r = -0.367, p < 0.01). The number of vessels was negatively correlated with wood density (r = -0.166, p < 0.01) and earlywood density (r = -0.228, p < 0.01). The correlation of vessel frequency with wood density was not significant (Tab. 4).

Overall, the wood density components (mean density, earlywood and latewood density) were inversely correlated with mean vessel area (-0.287, P < 0.01 < r < -0.449, P < 0.01) and vessel proportion (-0.254, P < 0.01 < r < -0.455, P < 0.01 - Tab. 2, Tab. 3, Tab. 4). The correlations between the wood density components and the number of ves-

sels and vessel frequency were positive and weak within each site.

Fig. 8 shows the trend adjustment curves between the wood density and earlywood vessel features.

Discussion

In this study, the overall frequency distribution of vessel was left-skewed, as previously reported for *Q. faginea* (Villar-Salvador et al. 1997, Corcuera et al. 2004a, Alla & Camarero 2012), *Q. robur* and *Q. ilex* (García-González & Eckstein 2003, Campelo et al. 2010, Corcuera et al. 2004b). The vessel distribution seems age-related, and the

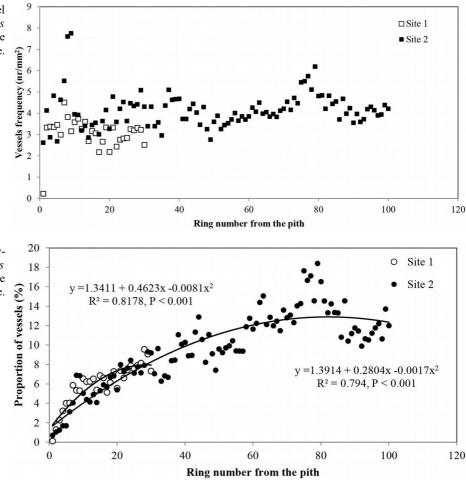


Fig. 6 - Radial profile of proportion of earlywood vessels per growth ring in *Quercus faginea* wood. Each point represents the mean of 10 trees at each site.

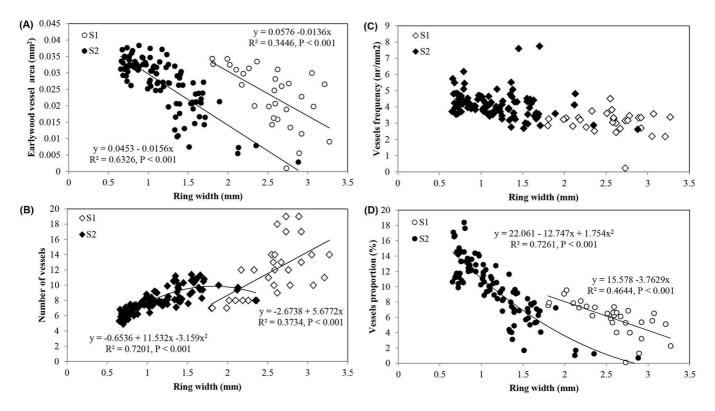


Fig. 7 - Relationships between ring width and: (A) earlywood vessel area; (B) vessels number; (C) vessel frequency; and (D) vessel proportion in *Quercus faginea* wood at site 1 (S1) and 2 (S2). Each point represents the mean of 10 trees by each site.

large number of small vessels in the initial years seem to be responsible of the above distortion.

The mean area of earlywood vessels ob-

served in this study is consistent with the range of values $(0.020-0.034 \text{ mm}^2)$ reported by Alla & Camarero (2012) for *Q. faginea*. The area of vessels observed for this species

was larger or similar as compared with other co-occuring evergreen oak species such as *Q. coccifera*, *Q. ilex* and *Q. suber*, but smaller than the vessel size reported for *Q.*

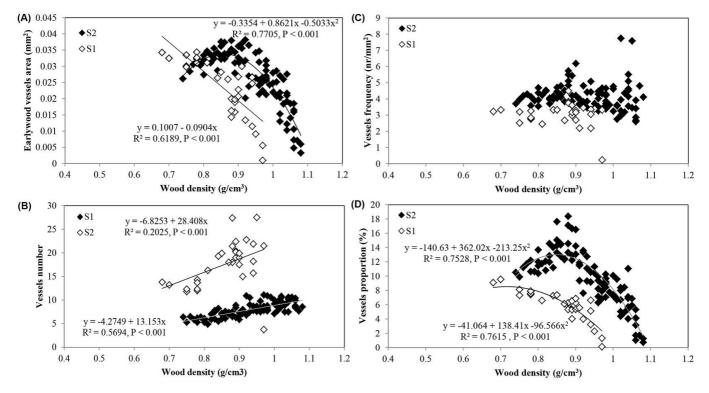


Fig. 8 - Relationships between wood density and; (A) earlywood vessel area; (B) vessels number; (C) vessel frequency; and (D) vessel proportion in *Quercus faginea* wood at site 1 (S1) and 2 (S2). Each point represents the mean of 10 trees by each site.

robur and O. petraea that less frequently cooccur with the portughese oak (Savill 1986, Villar-Salvador et al. 1997, García-González & Eckstein 2003, Leal et al. 2007, Campelo et al. 2010). It has been reported that vessel features and wood porosity are mainly affected by drought in the Mediterranean area (Cherubini et al. 2003, Baas et al. 1983). In this study, the general climatic conditions are relatively similar in the two sample sites, even though they seemed more favorable at site 2. Nonetheless, vessel features were quite similar between the analyzed sites, as other factors affect drought tolerance of O. faginea, such as the root system (Villar-Salvador et al. 1997).

The increase of earlywood vessel area with cambial age in *Q. faginea* (Fig. 3a) has been also found in other oaks such as *Q. suber* (Leal et al. 2007), *Q. garrayana* (Lei et al. 1996), *Q. macrocarpa* (George et al. 2002) and *Q. serrata* (Tsuchiya & Furukawa 2009) or in other non-related species such as *No*-thofagus nervosa (Denne et al. 1999).

The vessel number and vessel frequency are inversely related to average vessel area across species (Preston et al. 2006, Pourtahmasi et al. 2011). Consistently with previous reports (Alla & Camarero 2012), this was also the case in this study in Q. faginea (Tab. 2. Tab. 3. Tab. 4). The radial profile of the proportion of earlywood vessels of O. faginea (Fig. 6) was similar to that found in Q. alba (Phelps & Workman 1994). Such increase of vessel proportion with ring number is related to the vessel diameter (Richter & Dallwitz 2000, Sousa et al. 2009). In this study, comparing the same age period between sites the vessel number and their area were higher in samples from site 1, likely due to tree- and/or site-specific factors. In Q. alba, also belonging to the white oaks subgroup as Q. faginea, Phelps & Workman (1994) found that site quality was only expressed in the vessel proportion of trees at younger ages. According to Anfodillo et al. (2013), tree size largely contributes to determine the vessel diameter, meaning that for the same age trees at site 1 seem to be taller showing wider vessels than trees grown at site 2. The decrease of ring width with age corresponded to a more constant vessel area and number, and to an increase of vessel frequency and proportion. The radial increase of vessel proportion is counterbalanced by a decreasing trend in the width of growth rings (Paul 1963, Knapic et al. 2011, Sousa et al. 2013). The negative correlations between ring width and mean vessel area were stronger for narrower rings as they occurred at site 2 (Fig. 7). In contrast to our results, ring width in Fagus orientalis (semi-ring porous) and N. nervosa (diffuse porous) was also negatively correlated with vessel proportion and frequency, although positively correlated with mean vessel area (Denne et knowledges FCT for a doctoral fellowship.

References

al. 1999, Pourtahmasi et al. 2011). Similarly,

ring width in O. alba (ring porous) was not

correlated to the vessel proportion in early-

wood (Phelps & Workman 1994). However,

earlywood vessel features were explained to

a lesser extent as function of ring witdh than

The inverse relationship between wood

density and earlywood vessel area and pro-

portion in Q. faginea (Fig. 8a) was clearly

expected. Studies on several angiosperms re-

ported that the average vessel area largely

contributed to wood density variation,

though a better relationship was found with

the vessel proportion (Preston et al. 2006,

Rao et al. 1997, Zhang & Zhong 1992). In

O. faginea strong negative correlations were

found between wood density and both mean

vessel area and proportion. On the contrary,

vessel frequency showed only weak correla-

tions with wood density. Similar results were

also obtained for Q. suber (Leal et al. 2011).

Our results demonstrate that vessel features

partly explain the positive correlations be-

tween ring width and wood density reported

by Knapic et al. (2011), i.e., larger rings with

less earlywood vessel area and proportion

had higher density, in agreement with the ra-

dial decrease tendency of wood density and

the weak correlation observed between wood

density and latewood proportion in Q. fagi-

The ring porous wood of Q. faginea is due

to the conspicuous occurrence of earlywood

vessels, whose features are age-related. Ves-

sel area increased with cambial age, while

their number decreased with age. The radial

patterns of the earlywood vessel features

The earlywood vessel development in O.

faginea trees was related to some extent to

radial growth. The negative correlation be-

tween mean wood density and both mean

vessel area and proportion reflected the large

impact of earlywood vessels on wood den-

This study was partially supported by the

Portuguese Project OAKWOODS (PTDC/

AGR-AAM/69077/2006) from the Portugue-

se Science Foundation (FCT) within the

Fundo Europeu de Desenvolvimento Regio-

nal (FEDER) Programme. Forest Research

Center (CEF) is a research unit funded by

FCT under Pest-/AGR/UI239/2014. The au-

thors would like to thank all the team in-

volved on the project management, execu-

tion and fulfillment. Thanks to CITAB -

Center for the Research and Technology of

Agro-Environmental and Biological Scien-

ces team for samples preparation and mea-

surements, and P. Osório (ISA) for special

help on vessel data organization. VBS ac-

nea.

Conclusions

were similar between sites.

sity in this species.

Acknowledgments

as a function of age.

- Agroconsultores e Coba (1991). Carta de solos, Carta de uso actual da terra e Carta de aptidão da terra do Nordeste de Portugal [Soil, actual landuse, and landuse capability maps of Northeast of Portugal]. Vila Real, Portugal. [in Portuguese] Alla AQ, Camarero JJ (2012). Contrasting responses of radial growth and wood anatomy to climate in a Mediterranean ring-porous oak: implications for its future persistence or why the variance matters more than the mean. European Journal of Forest Research 131: 1537-1550. doi: 10.1007/s10342-012-0621-x
- Anfodillo T, Petit G, Crivellaro A (2013). Axial conduit widening in woody species: a still neglected anatomical pattern. IAWA Journal 34: 352-364. - doi: 10.1163/22941932-00000030
- Baas P, Werker E, Fahn A (1983). Some ecological trends in vessel characters. IAWA Bulletin 4: 141-159. - doi: 10.1163/22941932-90000407
- Campelo F, Nabais C, Gutierrez E, Freitas H, García-González I (2010). Vessel features of *Quercus ilex* L. growing under Mediterranean climate have a better climatic signal than tree-ring width. Trees 24: 463-470. - doi: 10.1007/s00468-010-0414-0
- Capelo J, Catry F (2007) A distribuição do carvalho-português em Portugal [The portuguese oak distribution in Portugal]. In: "Os carvalhais: um património a conservar" (Silva JS ed). Liga para a Protecção da Natureza, Lisbon, Portugal, pp. 83-94. [in Portuguese]
- Carlquist S (2001). Comparative wood anatomy. Systematic ecological and evolutionary aspects of dicotyledon wood. Springer Verlag, New York, USA, pp. 448. [online] URL: http://books.google.com/books?id=iHR7Ui4RT3QC
- Carvalho A (1997) Madeiras portuguesas Estrutura anatómica, propriedades, utilizações [Portuguese woods - anatomy, properties, uses] (vol. II). Direcção-Geral das Florestas, Lisbon, Portugal, pp. 415. [in Portuguese]
- Chauhan S, Donnelly R, Huang C-L, Nakada R, Yafang Y, Walker J (2006). Wood quality: in context. In: "Primary Wood Processing. Principles and practice (2nd edn)" (Walker JFC ed). Springer, The Netherlands, pp. 121-158. - doi: 10.1007/1-4020-4393-7 5
- Cherubini P, Gartner BL, Tognetti R, Braker OU, Schoch W, Innes JL (2003). Identification, measurement and interpretation of tree rings in woody species from mediterranean climates. Biological Reviews 78: 119-148. - doi: 10.1017/S1464 793102006000
- Corcuera L, Camarero JJ, Gil-Pelegrin E (2004a). Effects of a severe drought on growth and anatomical properties of *Quercus faginea*. IAWA Journal 25: 185-204. - doi: 10.1163/22941932-90000360
- Corcuera L, Camarero JJ, Gil-Pelegrin E (2004b). Effects of a severe drought on *Quercus ilex* radial growth and xylem anatomy. Trees 18: 83-92. - doi: 10.1007/s00468-003-0284-9
- Denne MP, Cahalan CM, Aebisher DP (1999). In-

fluence of growth rate and cambial age on density of Rauli (*Nothofagus nervosa*) in relation to vessel lumen areas and numbers. Holzforschung 53: 199-203. - doi: 10.1515/HF.1999.033

- Fonti P, Bräker O-U, Giudici F (2002). Relationship between ring shake incidence and earlywood vessel characteristics in chestnut wood. IAWA Journal 23: 287-298. - doi: 10.1163/2294 1932-90000304
- Fonti P, Treydet K, Osenstetter S, Frank D, Esper J (2009). Frequency-dependent signals in multicentennial oak vessel data. Palaeogeography, Palaeoclimatology, Palaeoecology 275: 92-99. doi: 10.1016/j.palaeo.2009.02.021
- Fonti P, Arx G, García-González I, Eilmann B, Sass-Klaassen U, Gärtner H, Eckstein D (2010). Studying global change through investigation of the plastic responses of xylem anatomy in tree rings. New Phytologist 185 (1): 42-53. - doi: 10.1111/j.1469-8137.2009.03030.x
- García-González I, Eckstein D (2003). Climatic signal of earlywood vessels of oak on a maritime site. Trees Physiology 23: 497-504. - doi: 10.109 3/treephys/23.7.497
- Gasson P (1985). Automatic measurement of vessel lumen area and diameter with particular reference to pedunculate oak and common beech. IAWA Bulletin 6: 219-237. - doi: 10.1163/22941 932-90000941
- George SS, Nielsen E, Conciatori F, Tardif J (2002). Trends in *Quercus macrocarpa* vessel areas and their implications for tree-ring paleoflood studies. Tree-Ring Research 58: 3-10. [online] URL: http://arizona.openrepository.com/ari zona/handle/10150/262561
- Hamilton JR, Knauss SJ (1986). Wood factors affecting the variation in specific gravity of northern red oak (*Quercus rubra*) associated with soil origin. Forest Ecology and Management 17: 129-136. doi: 10.1016/0378-1127(86)90105-2
- IAWA Committee (1989). IAWA list of microscopic features for hardwood identification. IAWA Bulletin 10: 219-332. - doi: 10.1163/22941932-90000496
- IHERA (2001). Carta de solos e capacidade de uso do solo. Formato digital [Soil and land use capability maps. CD-ROM]. Instituto de Hidráulica, Engenharia Rural e Ambiente, Ministério da Agricultura, do Desenvolvimento Rural e das Pescas, Lisboa, Portugal. [in Portuguese]
- Knapic S, Louzada JL, Pereira H (2011). Variation of wood density components within and between *Quercus faginea* trees. Canadian Journal and Forest Research 41: 1212-1219. - doi: 10.11

39/x11-038

- Leal S, Sousa VB, Pereira H (2007). Radial variation of vessel size and distribution in cork oak wood (*Quercus suber* L.). Wood Science of Technology 41: 339-350. - doi: 10.1007/s00226-006-0112-7
- Leal S, Sousa VB, Knapic S, Louzada JL, Pereira H (2011). Vessel size and number are contributors to define wood density in cork oak. European Journal of Forest Research 130: 1023-1029. - doi: 10.1007/s10342-011-0487-3
- Lei H, Milota MR, Gartner BL (1996). Betweenand within-tree variation in the anatomy and specific gravity of wood in oregon white oak (*Quercus garryana* Dougl.). IAWA Journal 17: 445-461. - doi: 10.1163/22941932-90000642
- Paul BH (1963). The application of silviculture in controlling the specific gravity of wood. Technical Bulletin no. 1288, USDA Forest Service, USA, pp. 97.
- Phelps JE, Workman EC (1994). Vessel area studies in white oak (*Quercus alba* L.). Wood and Fiber Science 26: 315-322.
- Pourtahmasi K, Lotfiomaran N, Bräuning A, Parsapajouh D (2011). Tree-ring width and vessel characteristics of oriental beech (*Fagus orientalis*) along an altitudinal gradient in the Caspian forests, Northern Iran. IAWA Journal 32: 461-473. [online] URL: http://booksandjournals.brillonline.com/content/journals/10.1163/22941932-90000071
- Preston KA, Cornwell WK, DeNoyer JL (2006). Wood density and vessel traits as distinct correlates of ecological strategy in 51 California coast range angiosperms. New Phytologist 170: 807-818. - doi: 10.1111/j.1469-8137.2006.01712.x
- Rao RV, Aebischer DP, Denne MP (1997). Late-wood density in relation to wood fibre diameter, wall thickness, and fibre and vessel percentages in *Quercus robur* L. IAWA Journal 18: 127-138.
 doi: 10.1163/22941932-90001474
- Richter HG, Dallwitz MJ (2000). Commercial timbers: descriptions, illustrations, identification, and information retrieval (ver. 4th May 2000). Web site. [online] URL: http://biodiversity.uno. edu/delta/
- Sass U, Eckstein D (1994). Preparation of large thin sections and surfaces of wood for automatic image analysis. Holzforschung 48: 117-118. [online] URL: http://www.degruyter.com/view/j/hfs g.1994.48.issue-2/hfsg.1994.48.2.117/hfsg.1994. 48.2.117.xml
- Sass U, Eckstein D (1995). The variability of vessel size in beech (*Fagus sylvatica* L.) and its eco-

physiological interpretation. Trees 9: 247-252. - doi: 10.1007/BF00202014

- Savidge RA (2003). Tree growth and wood quality. In: "Wood quality and its biological basis" (Barnett JR, Jeronimidis G eds). Blackwell Publishing, Oxford, UK, pp. 1-29.
- Savill PS (1986). Anatomical characters in the wood of oak (*Quercus robur* L. and *Quercus petraea* Liebl.) which predispose trees to shake. Commonweal Forest Revue 65: 109-116. [on-line] URL: http://www.jstor.org/discover/10.230 7/42608066
- Sousa VB, Cardoso S, Pereira H (2009). Structure and anatomical characterization of Lusitanian oak (*Quercus faginea* Lam.) wood. In: Proceedings of the "6° Congresso Florestal Nacional -A floresta num mundo globalizado". Ponta Delgada (Portugal) 6-9 Oct 2009. Sociedade Portuguesa de Ciências Florestais, Lisboa, Portugal, pp. 563-571. [in Portuguese]
- Sousa VB, Cardoso S, Pereira H (2013). Ring width variation and heartwood development in *Quercus faginea*. Wood and Fiber Science 45: 1-10.
- Sousa VB, Cardoso S, Pereira H (2014). Age trends in the wood anatomy of *Quercus faginea*. IAWA Journal 35: 293-306. - doi: 10.1163/229 41932-00000067
- Stanzl-Tschegg SE (2011). Wood as a bioinspiring material. Materials Science and Engineering 31: 1174-1183. doi: 10.1016/j.msec.2010.12.0 01
- Tsuchiya R, Furukawa I (2009). Radial variation in the size of axial elements in relation to stem increment in *Quercus serrata*. IAWA Journal 30: 15-26. - doi: 10.1163/22941932-90000199
- Villar-Salvador P, Castro-Díez P, Pérez-Rontomé C, Montserrat-Martí G (1997). Stem xylem features in three *Quercus* (Fagaceae) species along a climatic gradient in NE Spain. Trees 12: 90-96. doi: 10.1007/PL00009701
- Woodcock D (1989). Climate sensitivity of wood anatomical features in a ring-porous oak (*Quercus macrocarpa*). Canadian Journal of Forest Research 19: 639-966. - doi: 10.1139/x89-100
- Zhang SY, Zhong Y (1992). Structure-property relationship of wood in East-liaoning oak. Wood Science of Technology 26: 139-149. - doi: 10.10 07/BF00194469
- Zobel BJ, Van Buijtenen JP (1989). Wood variation, its causes and control. Springer-Verlag, Berlin, Germany, pp. 363. [online] URL: http:// www.cabdirect.org/abstracts/19910652155.html